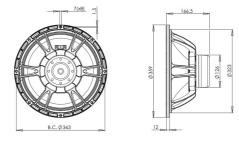


14NDL88

8Ω

LF Drivers - 13.5 Inches





- 1400 W continuous program power capacity
- 88 mm (3.5 in) aluminium voice coil
- 45 3000 Hz response
- 99 dB sensitivity
- Ventilated voice coil gap for reduced power compression
- Aluminium demodulating ring allows a very low distortion figure
- Double silicone spider for optimized compliance

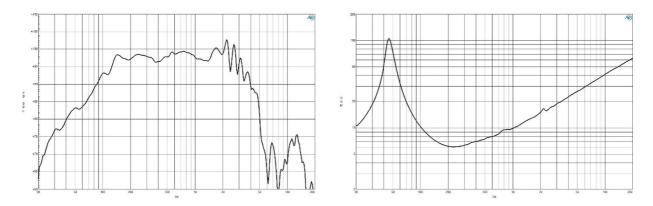


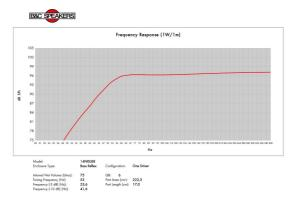
The NDL88 series is perfectly balanced for the loudspeaker systems of today. Incorporating a high temperature neodymium magnet inside the 3.5" (88mm) voice coil reduces the amount of steel needed in the motor structure, saving cost and weight. Unexpected low frequency output and midrange extension to meet with almost any driver for two way applications is the hallmark of this new performance-oriented woofer line from B&C Speakers. Do more, with less, with the NDL88 series.

B&C Speakers s.p.a.

Via Poggiomoro, 1 - Loc. Vallina, 50012 Bagno a Ripoli (FI) - ITALY - Tel. +39 055 65721 - Fax +39 055 6572312 - mail@bcspeakers.com







SPECIFICATIONS

Nominal Diameter	359 mm (14.0 in)
Nominal Impedance	8 Ω
Minimum Impedance	6.5 Ω
Nominal Power Handling ¹	700 W
Continuous Power Handling ²	1400 W
Sensitivity ³	99.0 dB
Frequency Range	45 - 3000 Hz
Voice Coil Diameter	88 mm (3.5 in)
Winding Material	Aluminium
Former Material	Glass Fibre
Winding Depth	21.0 mm (0.85 in)
Magnetic Gap Depth	10.0 mm (0.4 in)
Flux Density	1.15 T

DESIGN

Surround Shape	Triple Roll	
Cone Shape	Exponential	
Magnet Material	Neodymium Inside Slug	
Spider	Double Silicone	
Pole Design	T-Pole	
Woofer Cone Treatment WP Waterproof Front Side		
Recommended Enclosu	re 75.0 dm ³ (2.65 ft ³)	
Recommended Tuning	53 Hz	

PARAMETERS⁴

Resonance Frequency	45 Hz
Re	5.0 Ω
Qes	0.31
Qms	7.8
Qts	0.3
Vas	102.0 dm ³ (3.6 ft ³)
Sd	707.0 cm ² (109.6 in ²)
ηο	2.9 %
Xmax	± 8.0 mm
Xvar	± 9.5 mm
Mms	86.0 g
BI	19.9 Txm
Le	1.2 mH
EBP	145 Hz

MOUNTING AND SHIPPING INFO

SERVICE KIT

Recone kit

Overall Diameter	359 mm (14.1 in)	
Bolt Circle Diameter	343 mm (13.5 in)	
Baffle Cutout Diameter	323.0 mm (12.72 in)	
Depth	167 mm (6.57 in)	
Flange and Gasket Thickn	ess 12 mm (0.47 in)	
Air Volume Occupied by Driver $3.5 \mbox{ dm}^3 (0.12 \mbox{ ft}^3)$		
Net Weight	4.7 kg (10.36 lb)	
Shipping Units	1	
Shipping Weight	6.0 kg (13.23 lb)	
Shipping Box 425x425x224 mm ((16.73x16.73x8.82 in)	

RCK14NDL888

2 hours test made with continuous pink noise signal within the range Fs-10Fs. Power calculated on rated minumum impedance. Loudspeaker in free air.
2. Power on Continuous Program is defined as 3 dB greater than the Nominal rating.
3. Applied RMS Voltage is set to 2.83 V for 8 ohms Nominal Impedance.
4. Thiele-Small parameters are measured after a high level 20 Hz sine wave preconditioning test.